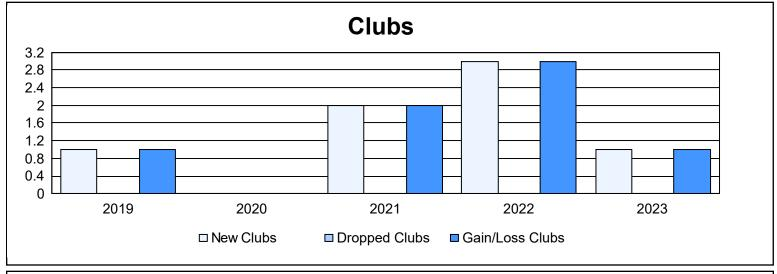
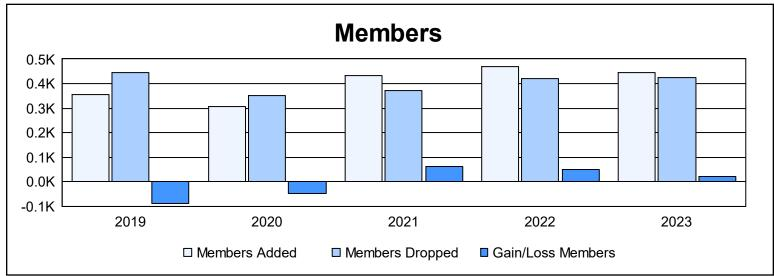
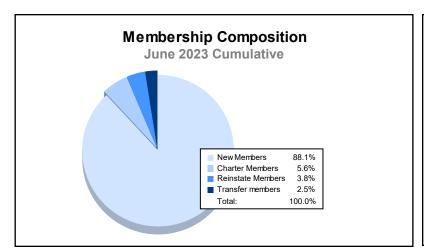
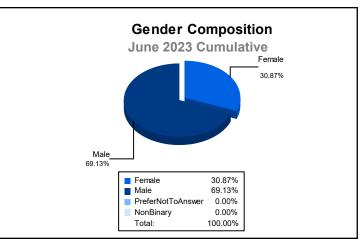
District 300B 2 As of June 2023 Cumulative

Year	New Clubs	Dropped Clubs	Gain/ Loss Clubs	New Members	Charter Members	Reinstate Members	Transfer Members	Total Member Added	Total Members Dropped	Gain/ Loss Members
2018-2019	1	0	1	284	41	24	7	356	446	-90
2019-2020	0	0	0	279	1	24	2	306	353	-47
2020-2021	2	0	2	311	72	47	3	433	372	61
2021-2022	3	0	3	333	122	10	5	470	422	48
2022-2023	1	0	1	393	25	17	11	446	424	22
Average	1	0	1	320	52	24	6	402	403	-1









MBR0065 Page 2 of 2 5/10/2024 0:29:43PM